







## INTERNATIONAL SYMPOSIUM ON ANIMAL SCIENCE 2018

22th - 23th November 2018, Belgrade-Zemun, Serbia

# TRAFFIC-RELATED MORTALITY OF WILD UNGULATES AND LARGE CARNIVORES IN SLOVENIA: SITUATION AND MITIGATION MEASURES

Boštjan POKORNY<sup>1,2</sup>, Katarina FLAJŠMAN<sup>2</sup>, Tom LEVANIČ<sup>2</sup>

<sup>1</sup> Environmental Protection College, Velenje, Slovenia <sup>2</sup> Slovenian Forestry Institute, Ljubljana, Slovenia

## ROAD-KILL OF UNGULATES IN SLOVENIA

(F+C+M: fallow deer + chamois + mouflon) (source: information system *Oslis*, 2018)

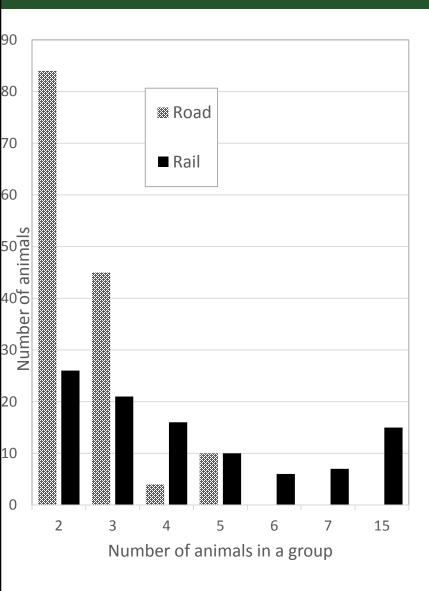
Year	Roe deer	Red deer	Wild boar	F+C+M	Σroads
2010	5,901	133	100	24	6,158
2011	5,493	140	86	16	5,735
2012	5,420	142	143	10	5,715
2013	5,484	136	75	13	5,708
2014	5,138	127	102	14	5,381
2015	4,963	161	93	12	5,292
2016	4,582	135	111	16	4,844
2017	5,042	171	118	9	5,349
2018 (21.11.)	4,244	134	84	24 (11c)	4,486

## RAILWAY-KILL OF UNGULATES IN SLOVENIA

(F+C+M: fallow deer + chamois + mouflon) (source: Oslis, 2018)

Year	Roe deer	Red deer	Wild boar	F+C+M	Σroads
2010	185	51	9	1	246
2011	103	37	15	5	160
2012	121	44	29	0	194
2013	163	54	15	3	235
2014	103	56	19	0	178
2015	102	42	36	1	184
2016	88	38	23	2	151
2017	112	42	27	2	183
2018 (21.11.)	136	41	11	5	193

## Massive traffic-kill of large wild boar groups





Railway-kill of **15 individuals** in a single collision in August 2007.



## TRAFFIC-KILL OF SOME CARNIVORES

Road-kill + railway-kill (source: Oslis, 2018)

Year	Brown bear	Wolf	Lynx	Wildcat	Jackal
2010	3 + 5	0 + 1	0	6	0
2011	6+7	1	0	2	0
2012	12 + 11	1	0	8	2
2013	3+4	2	0	6	1
2014	12 + 9	1	0	5	0
2015	9 + 5	1	0	5	5
2016	5+4	2	1	1	6
2017	10 + 8	1	0	3	8
2018 (21.11.)	3 + 5	4 + 1	0	2	10 + 2

... the road-kill would be even much higher without mitigation measures > for example, all highways in Slovenia are fenced ...





... and not only with classic mesh (solid) fences!



## **OPTIONS FOR MITIGATION**

23:05:07

01-APR-2009

# MONITORING OF THE EFFECTIVENESS OF ACOUSTIC DETERRENTS IN THE PERIOD 2006-2013

- In the period 2006 2013, monitoring of the effectiveness of acoustic deterrents was performed at >120 very problematic Slovene road sections (>80 km in total).
- Beside temporal comparison with comparable periods in the past (before and after implementation), effect of acoustic deterrents on deer behavior was assessed also by filming by using IR-cameras.

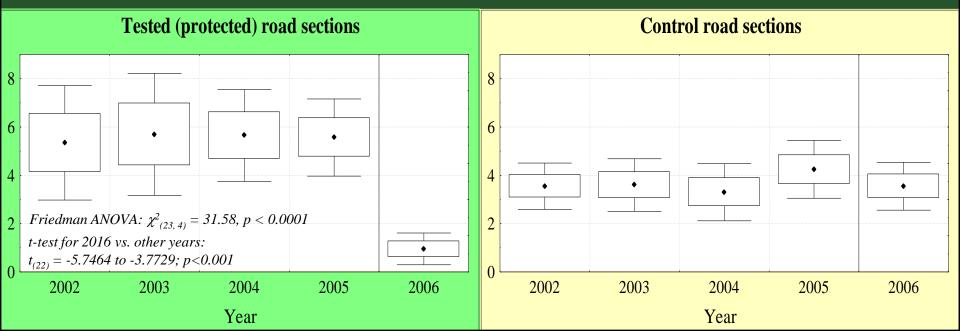




### **Effectiveness of acoustic deterrents in 2006:**

Number of road-killed deer before and after implementation of acoustic deterrents – pooled data across 23 tested road sections.

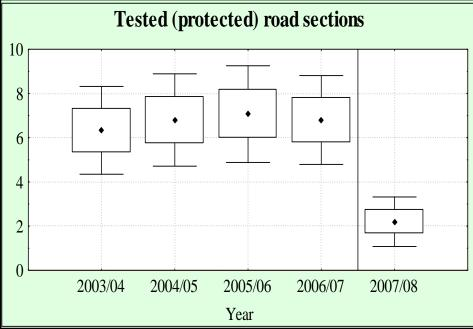
Section	Year 2006	Year 2005	Year 2004	Year 2003	Year 2002	Sum 02-05	Mean 02-05	D- 2005	D- mean	K- 2005	K- mean
Tested	22	128	130	131	123	512	128	-106	-106	0.17	0.17
Control	71	85	66	72	71	294	73.5	-14	-2.5	0.84	0.97
Adjacent	39	50	54	63	54	221	55.3	-11	-16.3	0.78	0.71

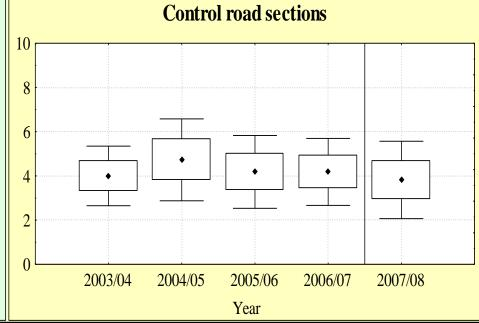


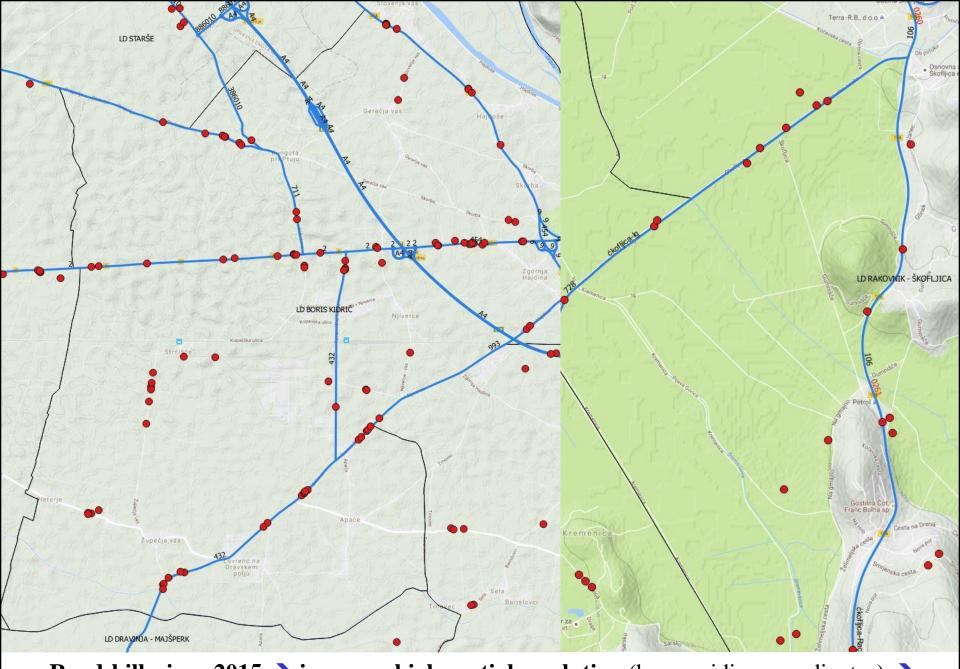
## Effectiveness of acoustic deterrents in the period 2007/08:

Number of road-killed ungulates before and after implementation of acoustic deterrents – pooled data across 15 road sections for the period 10.8.2007 – 30.6.2008.

Sections	Year 2008	Year 2007	Year 2006	Year 2005	Year 2004	Sum 04-07	Mean 04-07	D- 2007	D- mean	K- 2007	K- man
Tested	33	102	106	102	95	405	101	-69	-68	0.32	0.33
Control	42	46	46	52	44	188	47	-4	-5	0.91	0.89
Adjacent	23	15	17	21	18	71	18	8	5	1.53	1.30

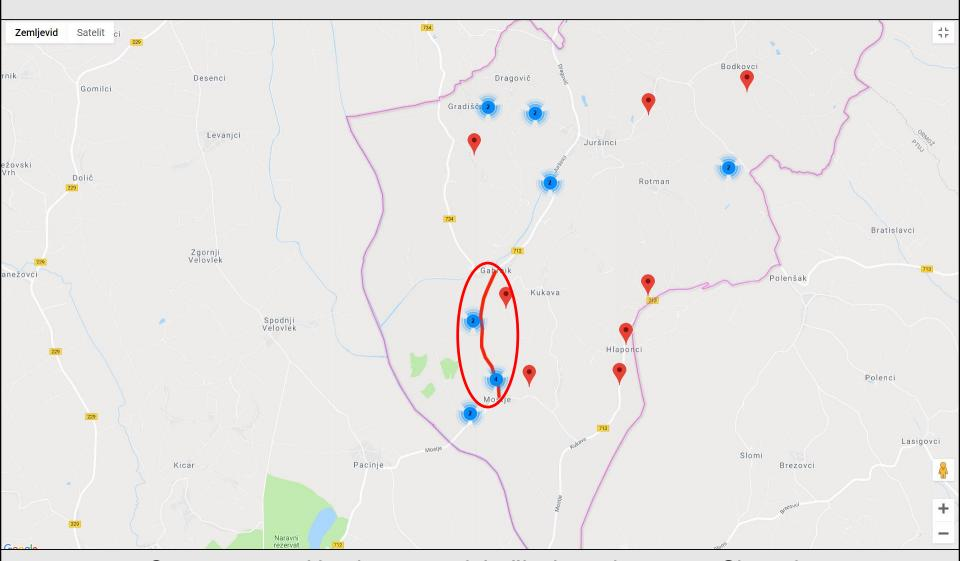






**Road-kill, since 2015** → in a very high spatial resolution (by providing coordinates) → enabling both reasonable decisions and cost-effective monitoring.

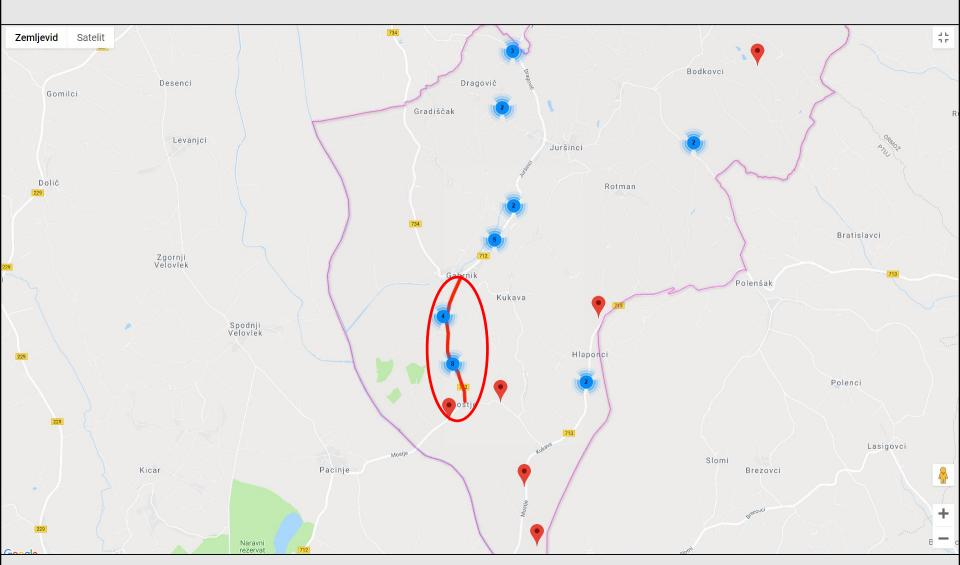
### **BEFORE IMPLEMENTATION OF ACOUSTIC DETERRENTS**



Case report 1: Hunting ground Juršinci, north-eastern Slovenia

(road-kill of roe deer: 1 Jan - 31 Oct 2015)

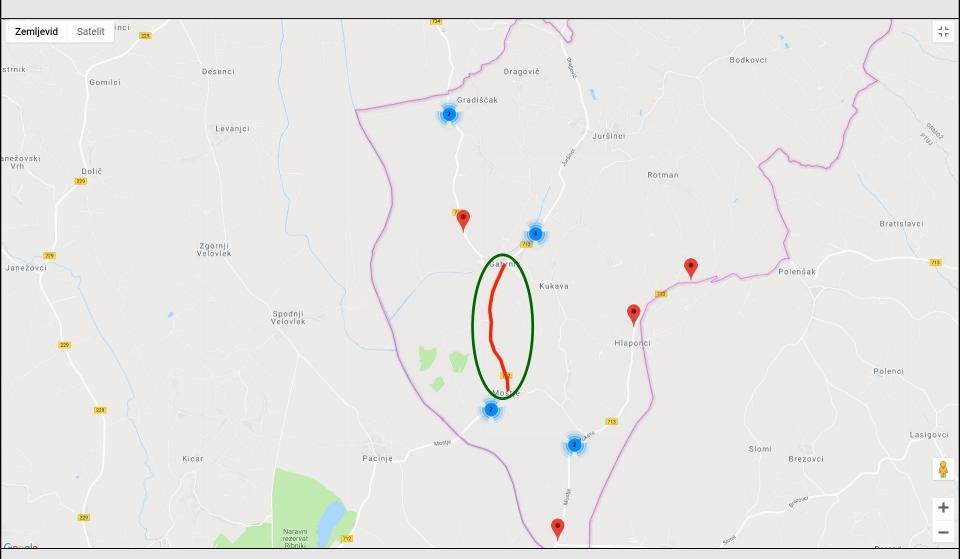
### **BEFORE IMPLEMENTATION OF ACOUSTIC DETERRENTS**



Case report 1: Hunting ground Juršinci, north-eastern Slovenia

(road-kill of roe deer: 1 Jan - 31 Oct 2016)

### **AFTER IMPLEMENTATION OF ACOUSTIC DETERRENTS**



Case report 1: Hunting ground Juršinci, north-eastern Slovenia

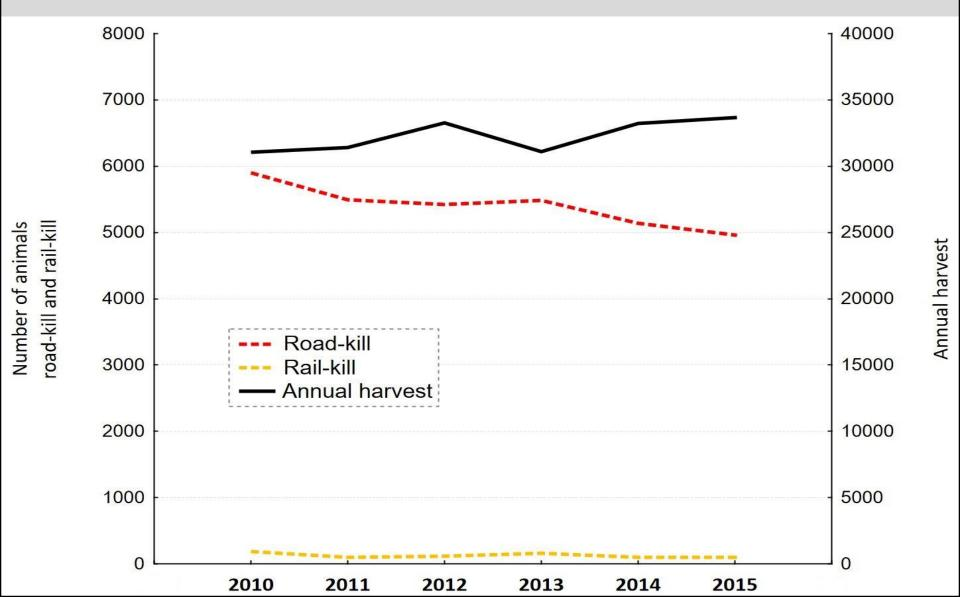
(road-kill of roe deer: 1 Jan - 31 Oct 2018)

# Do/can we affect number of UVC by population management?

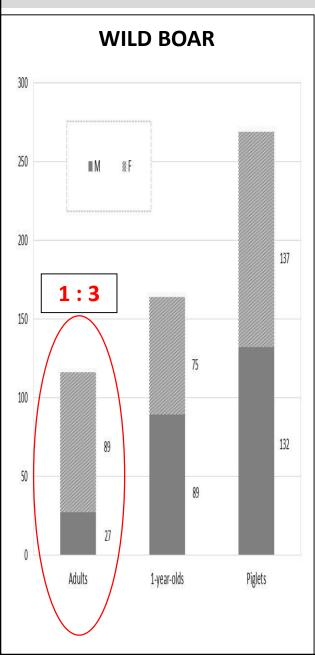
23:41:35

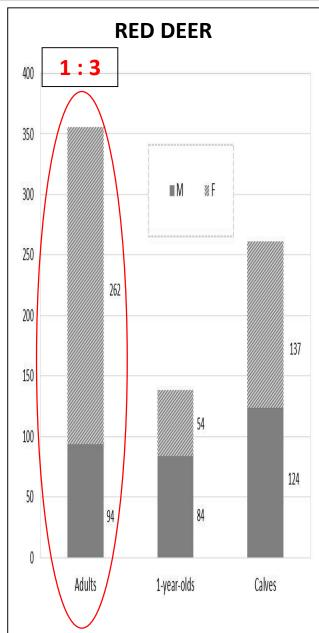
15-SEP-2009

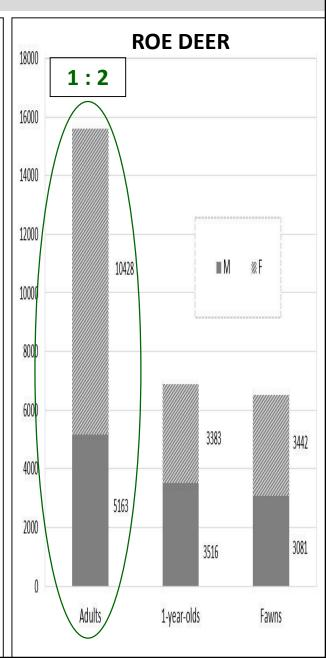
# Annual harvest rate, road-kill and railway-kill of <u>ROE DEER</u>



## Demographic structure of road-mortality (2011-2016)







## Total mortality and road-kill of roe deer in Slovenia, in hunting grounds managed by hunting clubs (2008–2015)

#### **ADULTS**

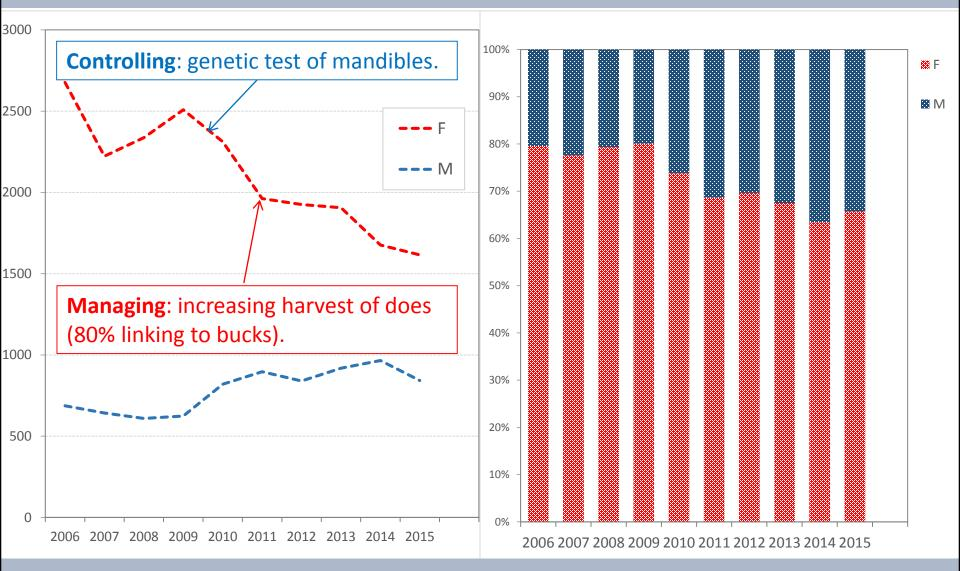
Voca	Bucks				Ratio of road-kill			
Year	mortality	road-kill	% of road-kill	mortality	road-kill	% of road-kill	does : bucks	
2008	8,101	611	7.5%	8,187	2,346	28.7%	3.84	
2009	8,362	623	7.5%	8,346	2,506	30.0%	4.02	
2010	8,169	817	10.0%	8,185	2,309	28.2%	2.83	
2011	8,160	897	11.0%	7,668	1,962	25.6%	2.19	
2012	8,203	840	10.2%	8,122	1,924	23.7%	2.29	
2013	8,055	916	11.4%	8,458	1,904	22.5%	2.08	
2014	8,310	966	11.6%	8,393	1,677	20.0%	1.74	
2015	8,263	843	10.2%	8,472	1,616	19.1%	1.92	

## Road-kill of roe deer in Slovenia, in hunting grounds managed by hunting clubs (2008–2015)

#### **FAWNS and YEARLINGS**

<b>T</b> 7		FAWNS		YEARLINGS			
Year	Females (F)	Males (M)	Ratio F : M	Females (F)	Males (M)	Ratio F : M	
2008	636	542	1.17	701	490	1.43	
2009	611	599	1.02	763	517	1.48	
2010	700	603	1.16	668	566	1.18	
2011	679	601	1.13	578	551	1.05	
2012	608	583	1.04	591	656	0.90	
2013	653	598	1.09	598	585	1.02	
2014	565	536	1.05	559	605	0.92	
2015	627	502	1.25	586	582	1.01	

## Temporal changes in road-mortality of ADULT roe deer



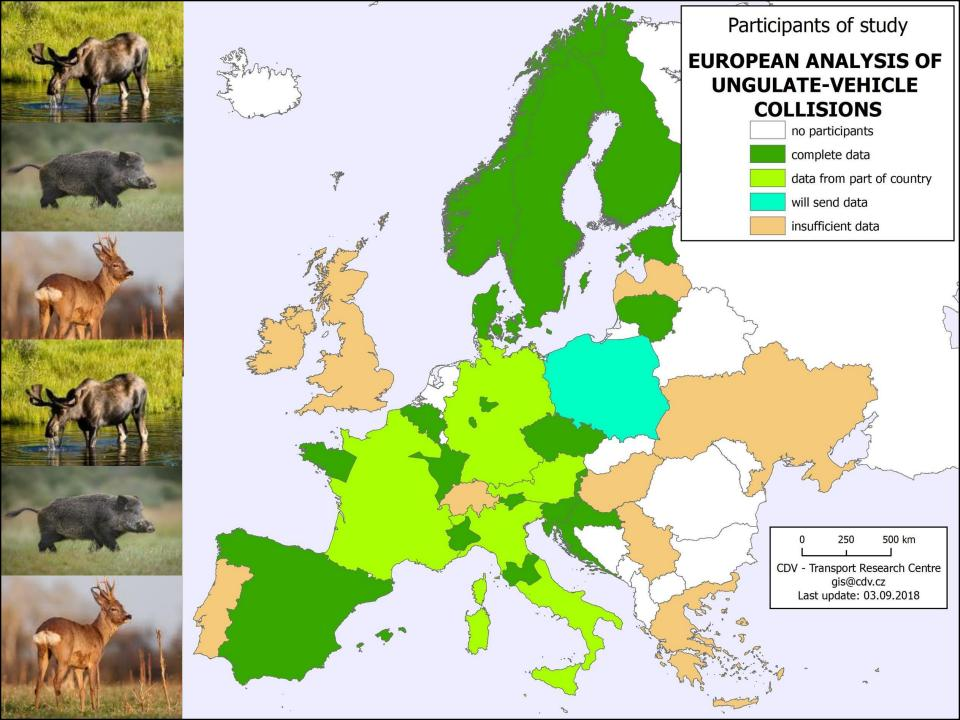
All Slovene hunting grounds, managed by hunting clubs (2006-2015) (females: N = 21,145; males: N = 7,847)

Traffic-related mortality of wild ungulates and large carnivores in Slovenia: situation and mitigation measures

## **CONCLUSIONS** with PERSPECTIVES

Yes, we probably can!  $\rightarrow$  to reduce the number of ungulate-vehicle collisions  $\rightarrow$  either by using effective mitigation measures or by proper management of populations.

Knowledge on several aspects and performance of UVC is essential for taking adequate decisions.



Traffic-related mortality of wild ungulates and large carnivores in Slovenia: situation and mitigation measures

### **CONCLUSIONS** with PERSPECTIVES

Reducing the number of UVC can also be achieved by enabling safe crossings for animals  $\rightarrow$  however, very expensive green bridges are not always needed.

In the moment in Slovenia  $\rightarrow$  upgrading of database (by developing system for on-line registration in situ) and large-scale implementation of deer warning reflectors and acoustic deterrents  $\rightarrow$  >370 km of state roads, all highway entrances.



### **CRP project V4-1825:**

Game species in urban environment, on roads and other non-hunting areas: problems, challenges and solutions

## Many thanks!





